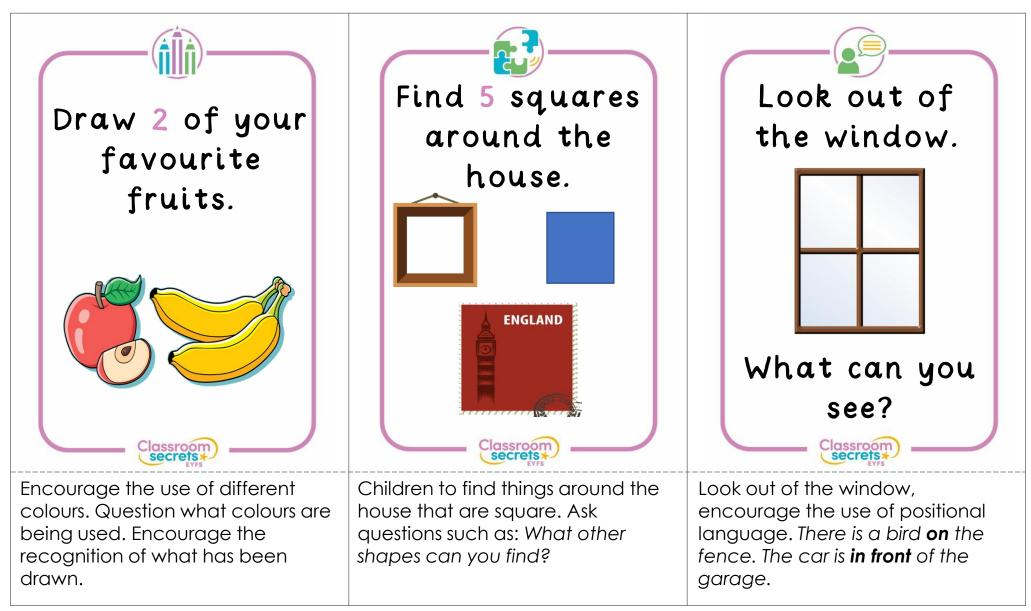






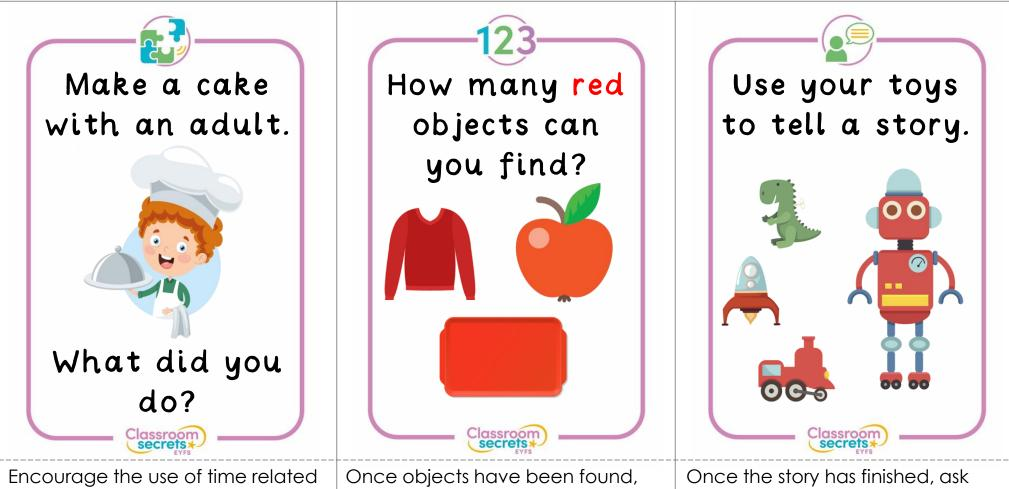
Take a picture while you work through this booklet and tweet us **@ClassroomSecLtd** using the hashtags **#CSKids** and **#HomeLearningHero** to be in with a chance of winning a month's subscription to **classroomsecrets.co.uk**.





Visit kids.classroomsecrets.co.uk for online games to support learning.





language. For example: first, then next. When tasting, talk about the smell, taste and texture.

encourage the counting. Giving one number name to each object. Challenge further by asking: What is one more? What is one less?

questions about the story, or questions that will extend the story. What happens to (character)? Why did they do?



Visit kids.classroomsecrets.co.uk for online games to support learning.



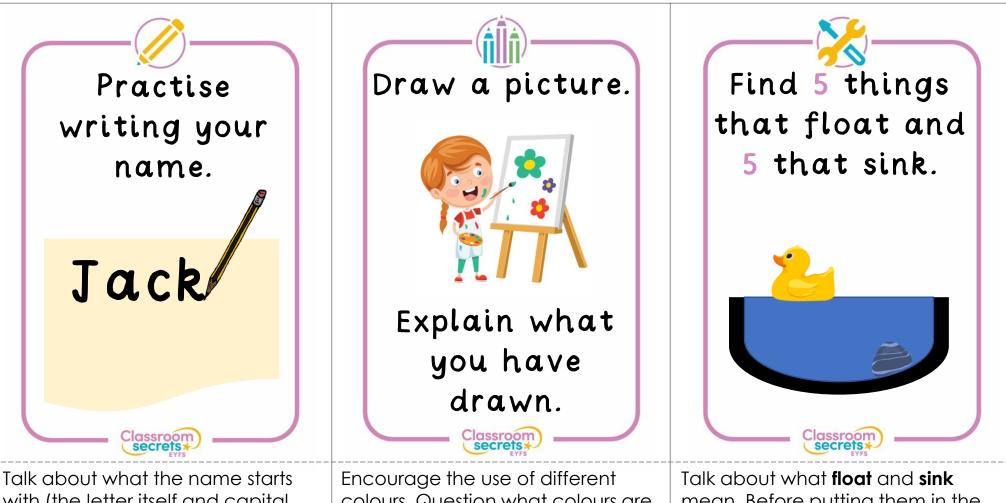


Talk about who is in your 'family'. Talk about what they do to help, e.g. Grandma sometimes makes me tea at her house. Talk about a holiday or trip you have been on. Talk about what you did and why that might be your favourite trip/ holiday. Talk about how long 30 seconds is. Did it feel like a long time? Can you count your own jumps?



Visit kids.classroomsecrets.co.uk for online games to support learning.





with (the letter itself and capital letter). Children may want to trace their name first, then have a go at writing it independently.

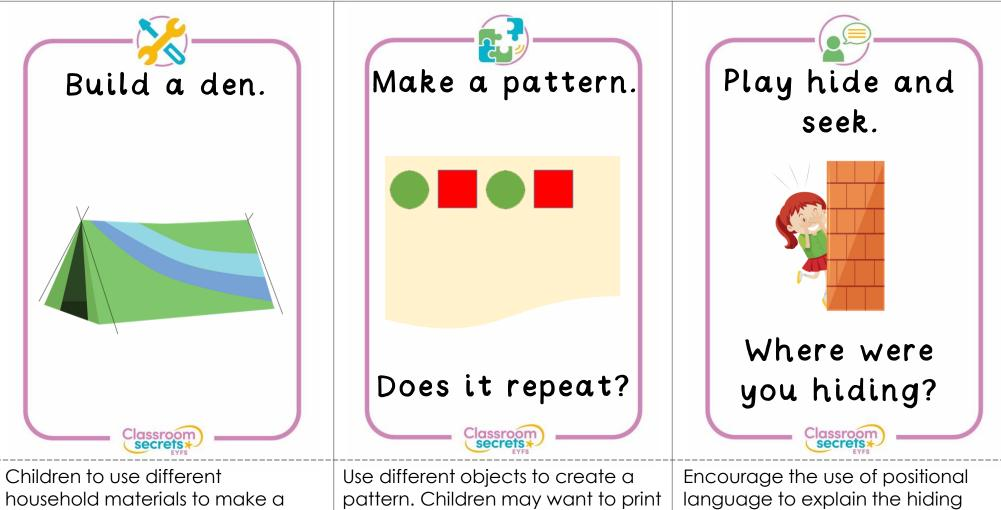
colours. Question what colours are being used. Children to explain and describe their picture.

mean. Before putting them in the water, ask the children to make a prediction about whether it will float or sink.



Visit kids.classroomsecrets.co.uk for online games to support learning.





den. Talk about what you have used to make the 'den'. Whilst in the den, you could share a story. their objects on paper with paint, or create a row of objects on a table. Describe the pattern.

places used in the game, e.g. I was hiding under the table.



Visit kids.classroomsecrets.co.uk for online games to support learning.





memory. Encourage children to describe their memory. Think about who was there. Is it a good memory? Why?

have you/I rolled? What number have you/I landed on? Has the number got bigger or smaller?

make a shaker. Use this to make music. Children could use it whilst singing familiar nursery rhymes.



Visit kids.classroomsecrets.co.uk for online games to support learning.



Other Ideas

Playdough •

An old classic! There are many recipes available, this is our favourite. Consider adding different smells, for example baby oil, shampoo or tea tree oil.

> 2 cups of plain flour Half a cup of salt 2 tablespoons of cooking oil 2 tablespoons of cream of tartar 1 to 1.5 cups boiling water

Cornflour gloop

Children love to explore cornflour both dry (beware, it is very messy!) and mixed with water. Children enjoy feeling the drippy texture run through their fingers and can also attempt to roll a quick ball before it falls into a runny liquid again! We recommend setting up gloop in a shallow tray or a large dinner plate.

Shaving foam •

This works well in a shallow tray and is ideal to encourage children to practise their letter formation, writing their name, writing simple words, writing numerals and so on.

For younger children, it's a good activity for using their preferred 'pointy finger' and making simple zigzags, swirly lines, etc.





Visit kids.classroomsecrets.co.uk for online games to support learning.

